

ICM Certification Certificate of Registration



This is to Certify that the Quality Management System





GUJARAT ARTS & SCIENCE COLLEGE (Govt. of Gujarat)

Ellisbridge, Ahmedabad - 380006, Gujarat, India Has been independently assessed and is compliant with the requirements of

This Certificate is applicable to the following products or services ranges:

Provision of Higher Education in Science & Arts

:: Certificate No. :: 81512107

("Further Clarifications regarding the scope of the certificate & the applicability of standard requirements may be obtained by consulting the nization." "This is an accredited certificate sanctioned for issue by ACCREDITATION CONFORMITY BOARD FOR CERTIFICATION BODIES (ACBCB) in accordance with the requirements of ISO/IEC 17021:2011. The Validity of the certificate can be verified by checking the Directory of certificated organization maintained at the ACBCR Website www.acbcb.org")

Date of initial registration : Dec 08, 2015

: Nov 08, 2016

Issue Date : Dec 08, 2015

1st Sur. Due Before

Done On :

2nd Due Before

: Nov 08, 2017

Done On :

Date of Expiry of Certificate: Dec 07, 2018

(Subject to the company maintaining its system to the required standard)

* After Successful Completion of surveillance audit, New certificate shall be issued.

Certification Manager / Tech. Director







ww.icmcertification.com

ICM Certification (P) Ltd.

638/262, Ist Floor, Taajpur Pahadi, Jaitpur Road, Badarpur, New Delhi-110044, India.

E-mail: info@icmcertification.com / tech@icmcertification.com

*This Certificate is the Property of ICM Certification (P) Ltd. and Shall be Returned Immediately on Request.

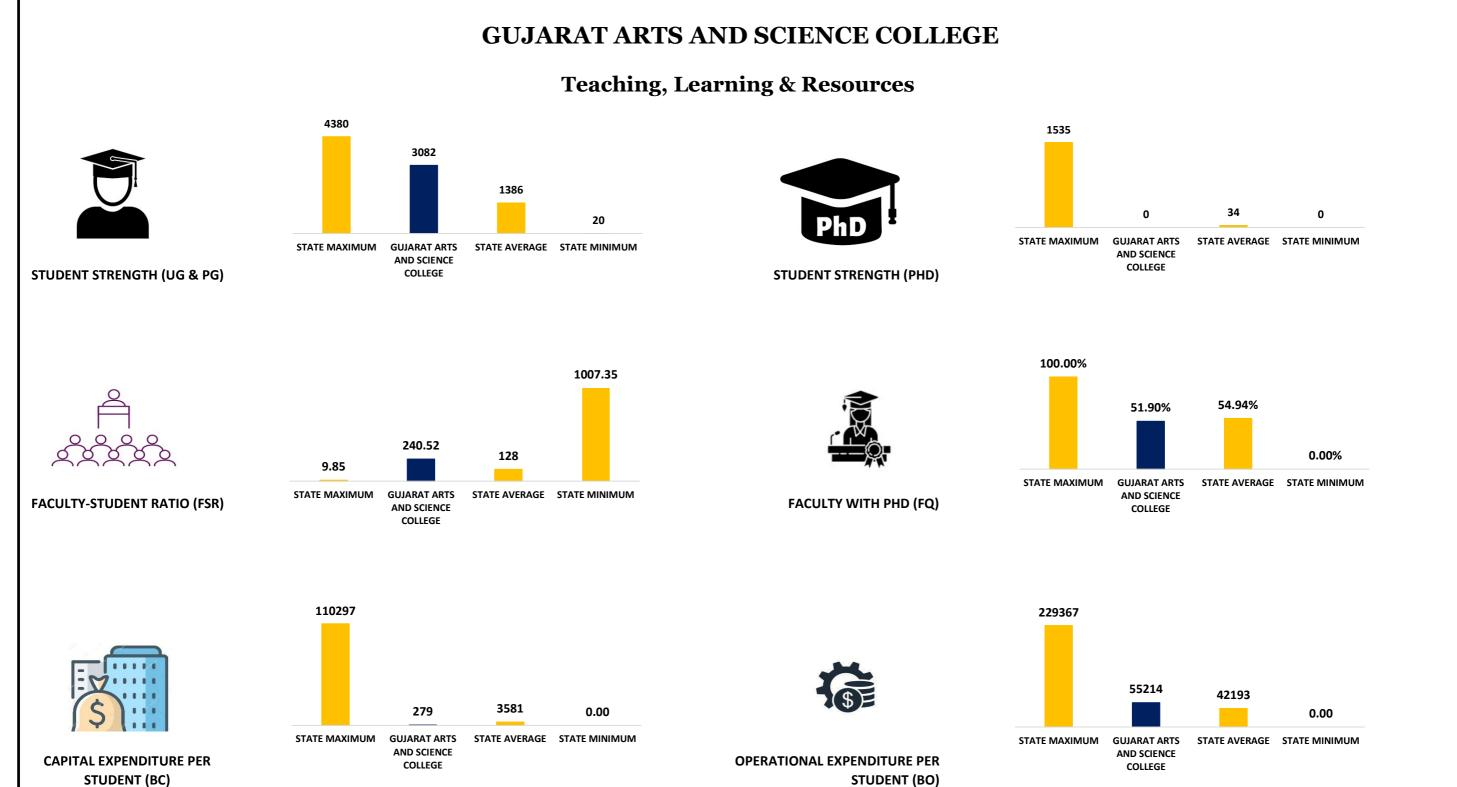




	GU	JARAT ARTS AND SCIENCE COI		SUB INDICA		INDICATO	-	PARAMETI	ER LEVEL	PARAMETER STAR RATING		OVERALL STARS
PARAMETER WEIGHTAGE	PARAMETER	INDICATOR	SUB-INDICATOR	POINTS AVAILABLE	POINTS SCORED	POINTS AVAILABLE	POINTS SCORED	POINTS AVAILABLE	POINTS SCORED		COLV	STARS
40%	TEACHING, LEARNING & RESOURCES (TLR)	STUDENT STRENGTH (SS)	STUDENT STRENGTH (UG & PG)	15	2.43	20 2.43						
		FACULTY-STUDENT RATIO (FSR)	STUDENT STRENGTH (PHD) FACULTY-STUDENT RATIO (FSR)	. 5 30	0	20	30 0 20 13.61	100	32.81	2		
		FACULTY WITH PHD AND EXPERIENCE (FQE)	FACULTY WITH PHD (FQ)	10	5.46							
			FACULTY EXPERIENCE (FE)	10	8.15							
		FINANCIAL RESOURCES AND THEIR UTILISATION (FRU)	CAPITAL EXPENDITURE (BC)	7.5	0.05	30	16.77					
			OPERATIONAL EXPENDITURE (BO)	22.5	16.72							
15%	PROFESSIONAL	PUBLICATIONS (PU)	PUBLICATIONS (PU)	70	65.17	70 65.17 30 27.69		0.6	_			
		QUALITY OF PUBLICATIONS (QP)	CITATIONS	30	27.69		27.69	100	92.86	5		
25%	GRADUATION OUTCOMES (GO)	PLACEMENT AND HIGHER STUDIES (GPH)	PLACEMENT AND HIGHER STUDIES (GPH)	40	21.24	40				4	2. 7	3
		UNIVERSITY EXAMINATIONS (GUE)	UNIVERSITY EXAMINATIONS(GUE)	40	29.71	40 57	57.61	100	57.61			3
		MEDIAN SALARY (GMS)	MEDIAN SALARY (GMS)	20	6.66	20						
10%	OUTREACH AND INCLUSIVITY (OI)	REGION DIVERSITY (RD)	STUDENTS FROM OTHER STATES	25	0	30	4.62	100 50.87	50.8 7	3		
			STUDENTS FROM OTHER COUNTRIES	5	4.62							
		WOMEN DIVERSITY (WD)	WOMEN STUDENTS (WS)	15	11.25	30 26.25 20 0						
			WOMEN FACULTY (WF)	15	15							
		ECONOMICALLY AND SOCIALLY CHALLENGED STUDENTS (ESCS)	ECONOMICALLY AND SOCIALLY CHALLENGED STUDENTS (ESCS)	20	o							
		FACILITIES FOR PHYSICALLY CHALLENGED STUDENTS (PCS)	FACILITIES FOR PHYSICALLY CHALLENGED STUDENTS (PCS)	20	20	20	20					
10%	PERCEPTION (PR)		ACADEMIC PEERS AND EMPLOYERS (PR))					100			
TOTAL SCORE							90 4		46.	54		



Institutional Insights

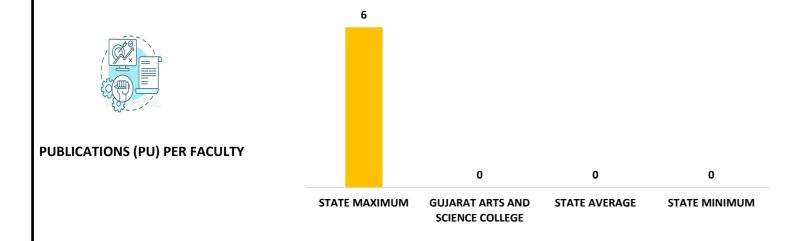




<u>Institutional Insights</u>

GUJARAT ARTS AND SCIENCE COLLEGE

Research and Professional Practice





34

1 1 0

STATE MAXIMUM GUJARAT ARTS AND STATE AVERAGE STATE MINIMUM SCIENCE COLLEGE

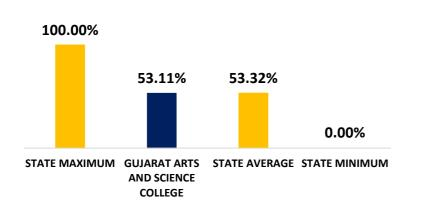
CITATIONS PER FACULTY

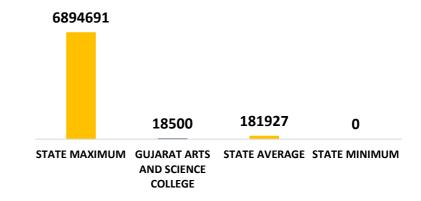


<u>Institutional Insights</u>

GUJARAT ARTS AND SCIENCE COLLEGE

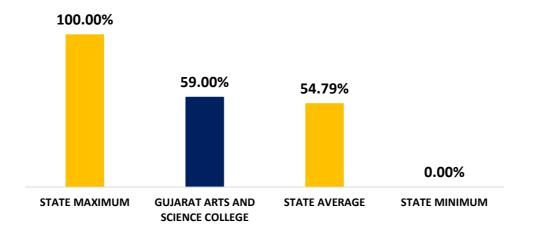
Graduation Outcome





PLACEMENT AND HIGHER STUDIES (GPH)


MEDIAN SALARY (GMS)



UNIVERSITY EXAMINATIONS (GUE)

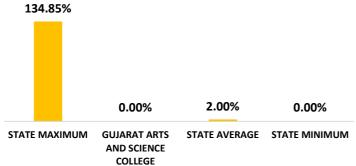


Institutional Insights



Economically Weaker Section (EWS)

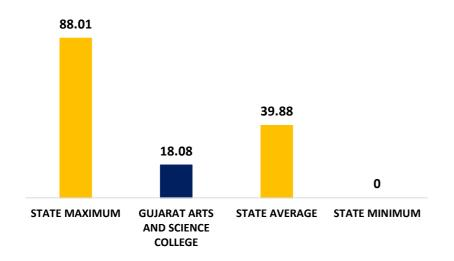
INSTITUTIONAL SCHOLARHSIP FOR ECONOMICALLY AND SOCIALLY CHALLENGED STUDENTS (ESCS)



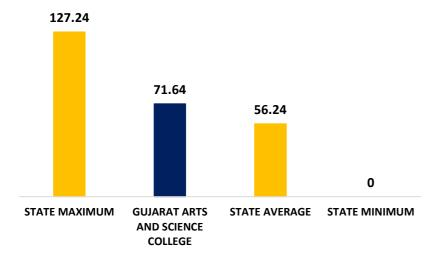


Institutional Insights GUJARAT ARTS AND SCIENCE COLLEGE

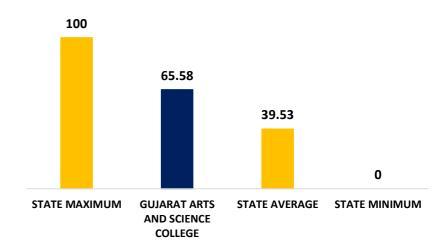
Parameter Overview



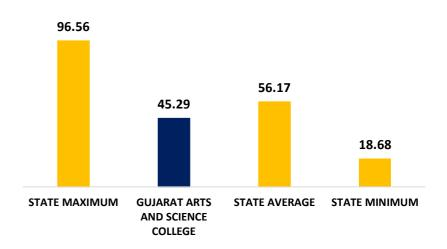
TEACHING, LEARNING & RESOURCES (TLR) SCORE



GRADUATION OUTCOMES (GO) SCORE



RESEARCH AND PROFESSIONAL PRACTICE (RP) SCORE



OUTREACH AND INCLUSIVITY (OI) SCORE





The Executive Committee of the **Knowledge Consortium of Gujarat**, **Department of Education, Government of Gujarat** on the recommendation of the duly appointed agency, the Indian Centre for Academic Rankings and Excellence **(ICARE)** has rated

Gujarat Arts and Science College



as a **3 Star** Institution in the category of **'Colleges'** on the basis of comprehensive performance metrics as set out in the **Gujarat State Institutional Ratings Framework (GSIRF)**on the 28st February 2023.



BY ORDER

SJ Haider IAS

Principal Secretary
Higher & Technical Education
Government of Gujarat

M Nagarajan IAS

Commissioner Higher Education Government of Gujarat

Prof AU Patel

Advisor Knowledge Consortium of Gujarat Government of Gujarat

Dr Karthick Sridhar

Vice Chairman Indian Centre for Academic Rankings and Excellence



राष्ट्रीय मूल्यांकन एवं प्रत्यायन परिषद

विश्वविद्यालय अनुदान आयोग का स्वायत्त संस्थान

NATIONAL ASSESSMENT AND ACCREDITATION COUNCIL

An Autonomous Institution of the University Grants Commission

Quality Profile

Name of the Institution : Gujarat Arts and Science College

Place: Ellisbridge, Ahmedabad, Gujarat

Criteria I. Curricular Aspects	Weightage (W _i)	Criterion-wise Weighted Grade Point (Cr WGP _i)	Criterion-wise Grade Point Averages (Cr WGP _i / W _i)	
	100	270	2.70	
II. Teaching-Learning and Evaluation	350	1050	3.00	
III. Research, Consultancy and Extension	150	460	3.07	
IV. Infrastructure and Learning Resources	100	280	2.80	
V. Student Support and Progression	100	220	2.20	
71. Governance, Leadership & Management	100	280	2.80	
II. Innovations and Best Practices	100	270	2.70	
Total	$\sum_{i=1}^{7} w_i = 1000$	$\sum_{i=1}^{7} (CrWGP_i) = 2830$		

Institutional CGPA =
$$\sum_{i=1}^{7} (CrWGP_i)$$
 = $\frac{2830}{1000}$ = $\boxed{2.83}$

Grade =

Descriptor

GOOD

Date: March 29, 2016



Director

This certification is valid for a period of Five years with effect from March 29, 2016

An institutional CGPA on four point scale in the range of 3.01 - 4.00 denotes A grade (Very Good), 2.01 - 3.00 denotes B grade (Good), 1.51 - 2.00 denotes C grade (Satisfactory)

Scores rounded off to the nearest integer